U.S. Economy Gained 210,000 Jobs In November, 2021

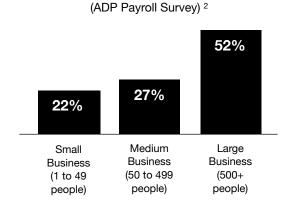
THREE-MONTH CHANGE IN JOB CREATION 1

September, 2021	194,000
October, 2021	531,000
November,	210,000
	• • • • • • • • • • • • • • • • • • • •

ONE-MONTH CHANGE IN JOB GROWTH BY INDUSTRY 1

Industry	People Employed October, 2021	People Employed November, 2021	Gain or Loss
Mining	647,000	645,000	-2,000
Construction	7,502,000	7,533,000	31,000
Manufacturing	12,515,000	12,546,000	31,000
Wholesale	5,739,300	5,747,300	8,000
Retail	15,454,400	15,434,000	-20,400
Transportation	5,983,400	6,033,100	49,700
Utilities	536,500	536,100	-400
Information	2,793,000	2,791,000	-2,000
Finance	8,892,000	8,905,000	13,000
Professional	21,310,000	21,400,000	90,000
Health	23,768,000	23,772,000	4,000
Leisure	15,558,000	15,581,000	23,000
Other services	5,777,000	5,787,000	10,000
Government	21,925,000	21,900,000	-25,000

NOVEMBER HIRES BY BUSINESS SIZE



B1

1

Page 1 of 4

155,175,000 People Were Employed In November, 2021

THREE MONTH CHANGE IN EMPLOYMENT

September, 2021	153,680,000
October, 2021	154,039,000
November, 2021	155,175,000

ONE-MONTH CHANGE IN EMPLOYMENT BY OCCUPATION 1

Occupation	People Employed October, 2021	People Employed November, 2021	Gain or Loss
Management	27,272,000	28,334,000	1,062,000
Professional	36,116,000	37,726,000	1,610,000
Services	23,822,000	25,252,000	1,430,000
Sales	14,711,000	14,528,000	-183,000
Office, administrative	15,921,000	16,355,000	434,000
Farming, fishing, forestry	1,006,000	909,000	-97,000
Construction, extraction	8,024,000	8,250,000	226,000
Installation, maintenance	4,648,000	4,731,000	83,000
Production	7,848,000	7,928,000	80,000
Transportation	10,837,000	11,785,000	948,000

A 13

A 8

А

PEOPLE WORKING PART TIME FOR ECONOMIC REASONS 1

September, 2021	4,468,000
October, 2021	4,423,000
November, 2021	4,286,000

ONE YEAR CHANGE IN HOURS AND WAGES ¹					
November, 2020 November, 20					
Average workweek	34.8 hours	34.8 hours			
Average overtime in manufacturing	3.2 hours	3.2 hours			
Average hourly wage	\$29.61	\$31.03			
Average weekly earnings	\$1,030.43	\$1,079.84			

В2 В3

Page 2 of 4

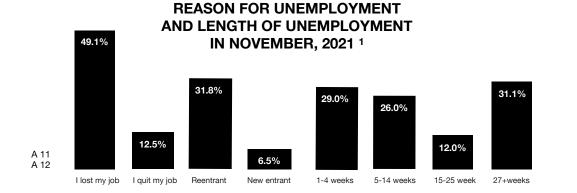
6,877,000 People Were Unemployed In November, 2021

THREE MONTH CHANGE IN UNEMPLOYMENT 1

September, 2021	7,674,000
October, 2021	7,419,000
November, 2021	6,877,000
	••••••

	UNEMPLOYMENT RATES IN NOVEMBER, 2021 ¹										
	4.2	4.0	4.0	11.2	3.7	6.7	3.8	5.2	5.2	2.3	4.3
A A 5	US	Men	Women	Teens	White	Black	Asian	Hispanic	High School Diploma	Bachelor Degree+	Gulf II Veterans

UNEMPLOYMENT	BY OCCUPATION	1
	People Unemployed November, 2021	Unemployment Rate
Management	629,000	2.2
Professional	679,000	1.8
Services	1,506,000	5.6
Sales	633,000	4.2
Office, administrative	599,000	3.5
Farming, fishing, forestry	66,000	6.8
Construction, extraction	518,000	5.9
Installation, maintenance, repair	145,000	3.0
Production	355,000	4.3
Transportation, material moving	768,000	6.1



Page 3 of 4

А

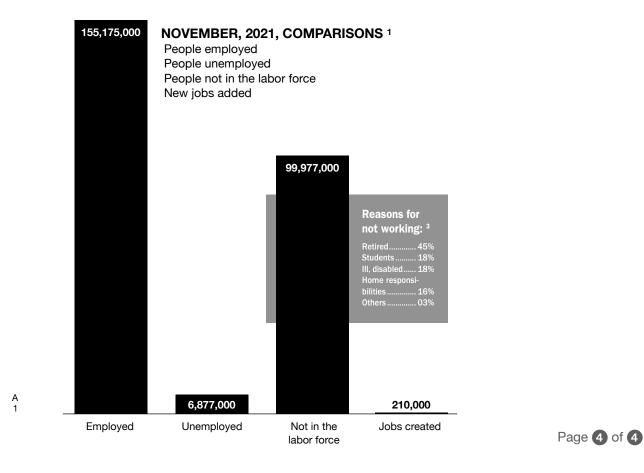
A 13

99,977,000 People, Age 16 Years And Older, Were Not In The Labor Force In November, 2021

Job Hunting

THREE MONTH CHANGE IN THOSE NOT IN THE LABOR FORCE 1

	September, 2021	100,412,000
	October, 2021	100,450,000
A	November, 2021	99,977,000



by Harry Dahlstrom | author of The Job Hunting Handbook and Surviving a Layoff

1. https://www.bls.gov/news.release/pdf/empsit.pdf

- 2. https://adpemploymentreport.com/2021/November/NER/Report
- $\label{eq:constraint} \textbf{3.} https://www.bls.gov/opub/btn/volume-4/people-who-are-not-in-the-labor-force-why-arent-they-working.htm (the second seco$